

# **UIG** Resolution

Weekly Progress Update 31st Aug 2018

## DM read rejection update

#### Pot 1 Key messages

Outstanding last week = 1

Closed this week = 1

**0** meter points still impacting UIG (estimated consumption not accurate)

Row Labels	DMSP	N/A	SHIPPER	MAM	xos	Grand Total
Assigned	0	0	0	0	750	0
Closed	0	177	0	50	5d/	177
Fix in Progress	0	2	100=	2    l	الماليا	0
New	25	549	الهال	7 6	0	0
Monitor	$(\bigcirc)/(\bigcirc)$	AP7	0	0	0	0
Failed		0	0	0	0	0
Total	0	177	0	0	0	177
Total number of meter point queries open					0	

### Pot 2 Key messages

Outstanding last week = **27**New Rejections identified = **2**Closed this week = **4** 

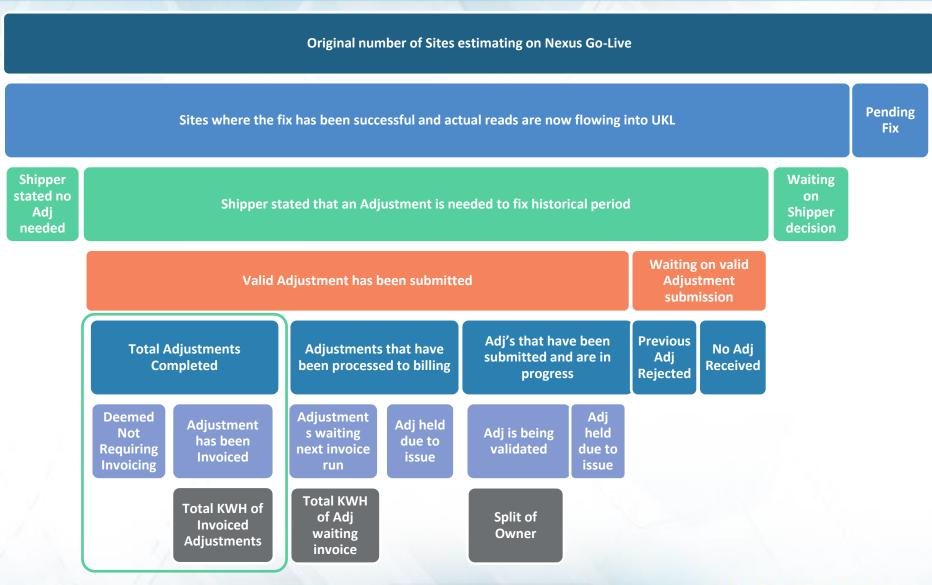
**10** meter points still impacting UIG (estimated consumption not confirmed as accurate)

Row Labels	DMSP	N/A	SHIPPER	MAM	xos	Grand Total
Assigned	8	0	6	3	0	17
Closed	0	217	0	0	0	217
Fix in Progress	1	0	0	0	2	3
Fixed	0	0	0	0	0	0
New	2	0	0	0	0	2
Monitor	0	0	0	0	0	0
Total	11	217	6	3	2	239
Total number of meter point queries open					20	

Accurate as of 31.08.2018

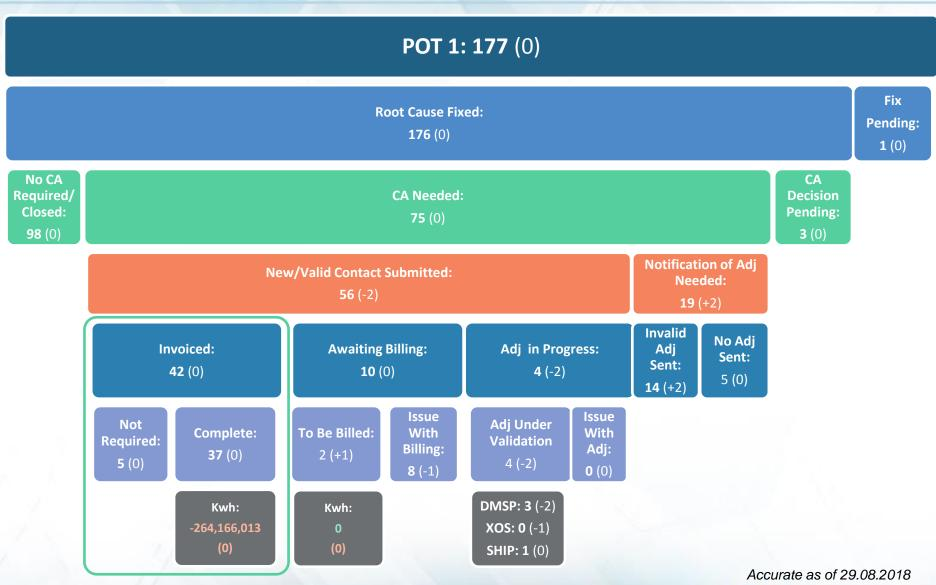


## **DM Financial Adjustments Guide**





### **DM Financial Adjustments Progress**



**X()**serve

Exposure: Retrospective CA not yet invoiced = **37** (0) [Fix Pending] + [CA Decision Pending] + [CA Needed] – [Invoiced]

## **Exposure MPRNs - AQ & Class**

Exposure: Retrospective CA not yet invoiced = **67** (0)

[Root Cause Pending] + [CA Decision Pending] + [CA Needed] - [Invoiced]

HISTORIC				
CLASS	AQ ROLL (Kwh)	MPRN		
1	14,534,819,022	67		
2	0	0		
3	0	0		
4	0	0		
	14,534,819,022	67		

Details of outstanding MPRNs when the issue was originally reported to investigate and attempt resolution

CURRENT				
CLASS	AQ ROLL (Kwh)	MPRN		
1	9,790,576,406	40		
2	333,423,941	21		
3	0	0		
4	177,418,161	6		
	10,301,418,508	67		

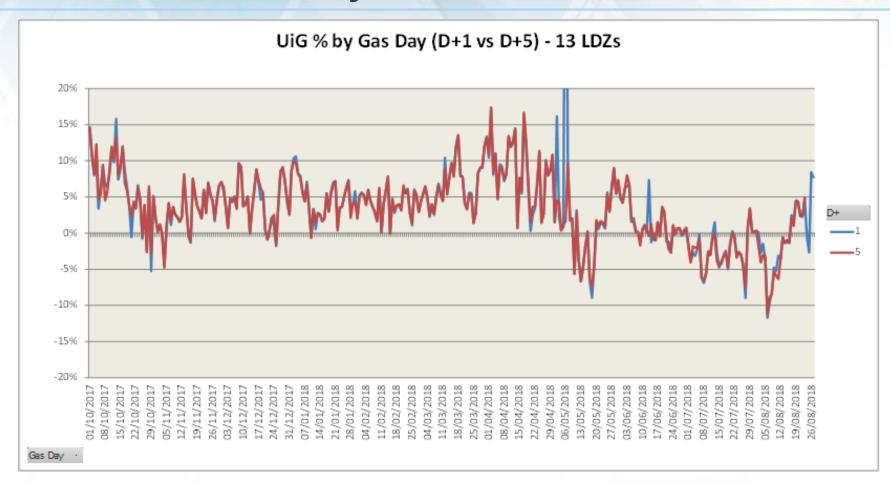
Details of exposure MPRNs as of today

Site AQs provided at the request of industry parties.

Please note that site AQ is not an indicator of the amount of any likely consumption adjustment: this is dependent on the duration of the issue and the magnitude of the difference (if any) between original estimates and actual usage, and to what extent the business-as-usual processes have not corrected the billed position.



## **Latest UIG Volatility**



#### **Key Comments:**

None

