

UIG Resolution

Weekly Progress Update 01 June 2018

DM read rejection update

Pot 1 Key messages

Outstanding last week = 2

Closed this week = $\mathbf{0}$

0 meter points still impacting UIG (estimated consumption not accurate)

| Row Labels | DMSP | N/A | SHIPPER | MAM | xos | Grand Total |
|--|------|-----|---------|-----|-----|----------------|
| Assigned | 0 | 0 | 0 | 0 | 0 | 0 |
| Closed | 0 | 175 | 0 | 0 | 0 | 175 |
| Fix in Progress | 0 | 0 | 1 | 0 | 1 | 2 |
| New | 0 | 0 | 0 | 0 | 0 | 0 |
| Monitor | 0 | 0 | 0 | 0 | 0 | 0 |
| Failed | 0 | 0 | 0 | 0 | 0 | 0 |
| Total | 0 | 175 | 1 | 0 | 1 | 177 |
| Total number of meter point queries open | | | | | 2 | |

Pot 2 Key messages

Outstanding last week = **41**New Rejections identified = **3**Closed this week = **6**

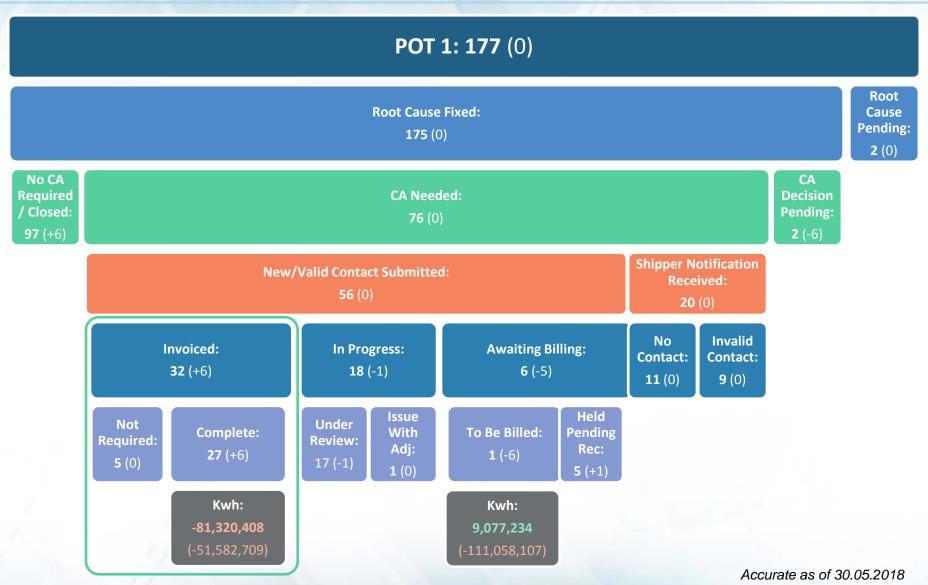
26 meter points still impacting UIG (estimated consumption not accurate)

| Row Labels | DMSP | N/A | SHIPPER | MAM | xos | Grand Total |
|--|------|-----|---------|-----|-----|----------------|
| Assigned | 21 | 0 | 3 | 6 | 0 | 30 |
| Closed | 0 | 183 | 0 | 0 | 0 | 183 |
| Fix in Progress | 2 | 0 | 2 | 0 | 2 | 6 |
| Fixed | 0 | 0 | 0 | 0 | 2 | 2 |
| New | 0 | 0 | 0 | 0 | 0 | 0 |
| Monitor | 0 | 0 | 0 | 0 | 0 | 0 |
| Total | 23 | 183 | 5 | 6 | 4 | 221 |
| Total number of meter point queries open | | | | | 33 | |

Accurate as of 01.06.2018



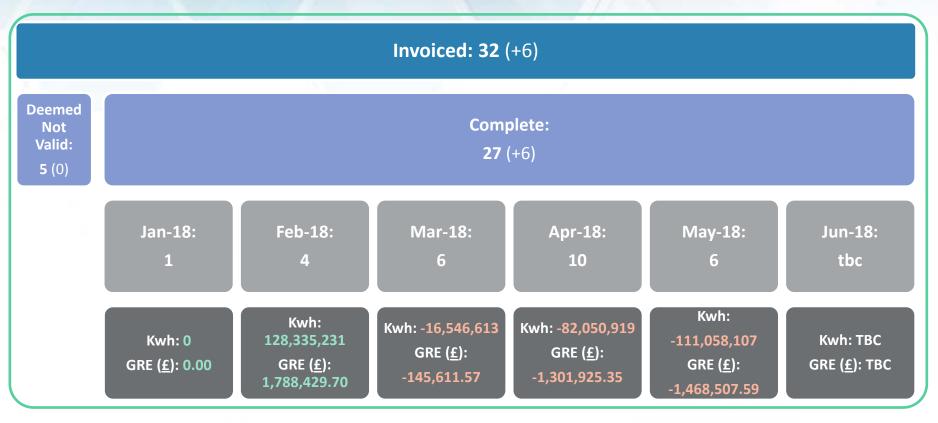
DM Financial Adjustments Progress



X()serve

Exposure: Retrospective CA not yet invoiced = **48** (-12) [Root Cause Pending] + [CA Decision Pending] + [CA Needed] – [Invoiced]

Invoiced Figures (CA Only)



Kwh value represents the primary debit/(credit) equal and opposite value feeds UIG Reconciliation

Exposure MPRNs - AQ & Class

Exposure: Retrospective CA not yet invoiced = **67** (0)

[Root Cause Pending] + [CA Decision Pending] + [CA Needed] - [Invoiced]

| HISTORIC | | | | |
|----------|----------------|------|--|--|
| CLASS | AQ ROLL (Kwh) | MPRN | | |
| 1 | 14,534,819,022 | 67 | | |
| 2 | 0 | 0 | | |
| 3 | 0 | 0 | | |
| 4 | 0 | 0 | | |
| | 14,534,819,022 | 67 | | |

Details of outstanding MPRNs when the issue was originally reported to investigate and attempt resolution

| CURRENT | | | | |
|---------|----------------|------|--|--|
| CLASS | AQ ROLL (Kwh) | MPRN | | |
| 1 | 9,790,576,406 | 40 | | |
| 2 | 333,423,941 | 21 | | |
| 3 | 0 | 0 | | |
| 4 | 177,418,161 | 6 | | |
| | 10,301,418,508 | 67 | | |

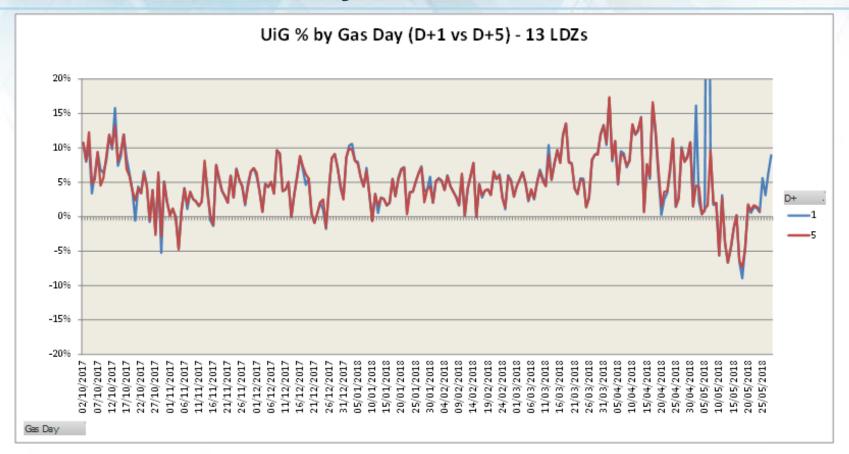
Details of exposure MPRNs as of today

Site AQs provided at the request of industry parties.

Please note that site AQ is not an indicator of the amount of any likely consumption adjustment: this is dependent on the duration of the issue and the magnitude of the difference (if any) between original estimates and actual usage, and to what extent the business-as-usual processes have not corrected the billed position.



Latest UIG Volatility



Key Comments:

- Gas Day 2nd May 2018 The majority of DM Measurements for this gas day were not present in the Gemini system, in time for the first run of Allocation. This resulted in erroneously high Unidentified Gas values across all LDZs. This issue was investigated and resolved in time for the second run of Allocation.
- Gas Day 6th May 2018 NDM Allocation failed to calculate for this gas day on the first run of Allocation, affecting all LDZs. This resulted in
 erroneously high Unidentified Gas values (c70%) across all LDZs. This issue was investigated and resolved in time for the second run of
 Allocation.

Accurate as of 28.05.2018

