XServe

UIG Resolution

Weekly Progress Update 09 March 2018

DM read rejection update

Pot 1 Key messages

Outstanding last week = 5

Closed this week = 0

0 meter points still impacting UIG (estimated consumption not accurate)

Row Labels	DMSP	N/A	SHIPPER	MAM	xos	Grand Total	
Assigned	0	0	0	0	0	0	
Closed	0	168	0	0	0	168	
Fix in Progress	0	0	6	1	1	8	
New	0	0	0	0	0	0	
Monitor	1	0	0	0	0	1	
Failed	0	0	0	0	0	0	
Total	1	168	6	1	1	177	
Total number of meter point queries open							

Pot 2 Key messages

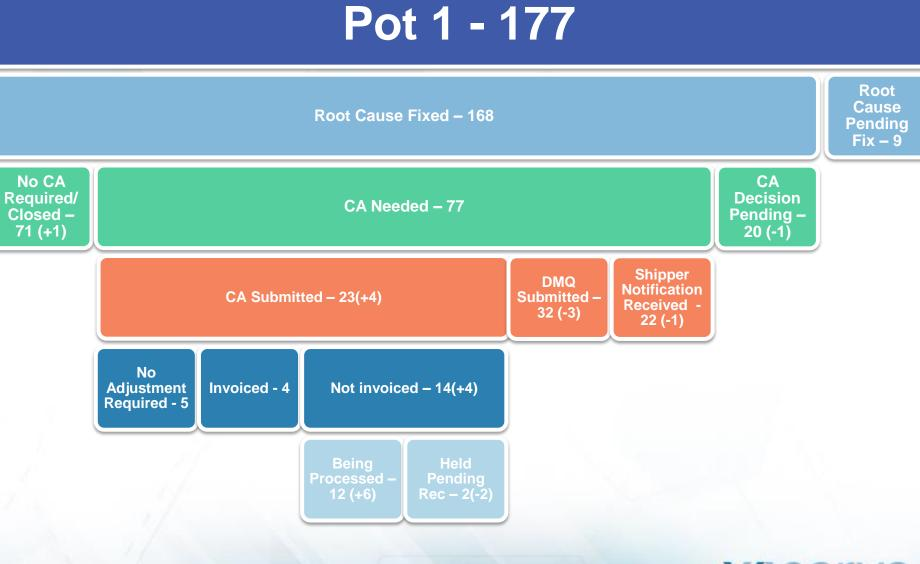
Outstanding last week = **36** New Rejections identified = **7** Closed this week = **6**

22 meter points still impacting UIG (estimated consumption not accurate)

Row Labels	DMSP	N/A	SHIPPER	MAM	xos	Grand Total	
Assigned	5	0	6	4	0	15	
Closed	0	138	0	0	0	138	
Fix in Progress	7	0	3	0	5	15	
Fixed	0	0	0	0	1	1	
New	0	0	0	0	7	7	
Monitor	0	0	0	0	0	0	
Total	12	138	9	4	13	176	
Total number of meter point queries open							



DM Financial Adjustments Progress



XOserve

DM Financial Adjustments Burndown

DM Financial Adjustments Burndown

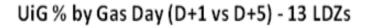
20% 15% 10% 5% 0% -5% -10% -15% -20% 08/12/2017 12/12/2017 01/01/2018 05/01/2018 02/03/2018 06/03/2018 01/10/2017 1/10/2017 26/11/2017 30/11/2017 04/12/2017 710/201/60 13/10/2017 7/10/2017 5/10/2017 29/10/2017 02/11/2017 06/11/2017 10/11/2017 14/11/2017 18/11/2017 22/11/2017 16/12/2017 20/12/2017 24/12/2017 28/12/2017 09/01/2018 17/01/2018 21/01/2018 25/01/2018 29/01/2018 02/02/2018 06/02/2018 10/02/2018 14/02/2018 18/02/2018 22/02/2018 26/02/2018 13/01/201

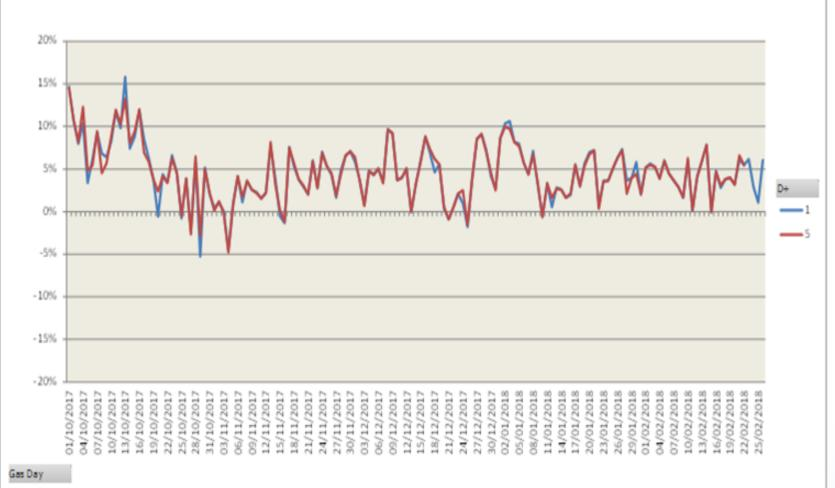
Day

UiG % by Gas Day (D+1 vs D+5) - 13 LDZs

X()serve

Latest UIG volatility





X serve